



# Stage One engagement findings for Imagine Moreland




# Engagement Program overview

STAGE1	STAGE 2	STAGE 3	STAGE 4
January – March	Late March – May	May – June	August - October
Wide engagement	Deliberative engagement	Deliberative engagement	Community ownership
<ul> <li>Digital engagement.</li> <li>Pop-up program</li> <li>Stakeholder interviews</li> <li>Postcard drawing competition.</li> <li>Targeted focus group with CALD groups.</li> <li>Surveys in other languages</li> </ul>	Community panel process (part 1) – Short form deliberation to develop the Community Vision.	Community panel process (part 2) – Targeted dilemma conversations to inform the Council Plan, 10-year Asset Plan and 10-year Financial Plan.	<ul> <li>Public exhibition of documents (10 business days minimum)</li> <li>Mayoral event to launch the Vision and plans.</li> </ul>
All engagement includes a focus on involving non-English speaking communities and CALD groups in conversations.			Note that the long-term asset plan will go on public exhibition in 2022.

#### Presentation overview



- <sup>1</sup> Rates of participation.
- 2. Topics of interest by area
- Snapshot of feedback on Imagine Moreland topics
- Detailed feedback on Imagine Moreland topics







# Rates of participation





#### Overview

- We received a total of 3227 contributions in stage one across all methods
- High attendance at pop ups held in 10 locations across all 3 Moreland Council wards
- 78 youth CALD participants in targeted activities
- 250+ postcards submitted
- 50 online surveys in Languages other than English
- 264 participants used the Conversations Moreland platform (gather tool and Q&A tool)
- 89 Stakeholder targeted interviews
- 9 participants in CALD women's focus group.







# Topics of interest by area





Using responses from the broad ideation questions (value/proud) submitted via digital engagement and pop-ups, we can see issues that are front of mind for the community by area.

- Pascoe Vale, Glenroy, Oak Park
- Fawkner, Coburg
- Brunswick West, Brunswick, Brunswick East



# **Topics of interest in Pascoe Vale, Glenroy, Oak Park**



Includes pop-ups at Glenroy Skate Park, Sussex neighbourhood house

- Safe walking and cycling routes for children to travel to school.
- Active transport routes that connect destination like shops and parks.
- More green open space for the community
- More outdoor community festivals and events
- Residential development that preserves open space
- Glenroy residents feel like they could be left behind.







#### Including Bonwick Street, Fawkner Library, Coburg High School

- Value Fawkner's quiet streets (free of rat runs)
- Preserving existing neighbourhood density and character.
- More local youth mental health services and public spaces for young people.
- Reducing litter and dumped rubbish around neighbourhoods & Merri Creek
- More community gatherings, street parties and Council run events to improve social connections as we move out of lock down.
- Supporting an aging population through community services, social groups and accessible affordable housing and other provisions.



# Topics of interest in Brunswick West, Brunswick, and Brunswick East



# Including data from Brunswick South West PS, Fleming Park and Brunswick Town Hall

- Higher density development should be high quality and incorporate open and green spaces.
- Continued improvements to cycling infrastructure including East-West cycling routes.
- Developing Moreland's reputation as a creative capital by leveraging the abundance of highly skilled and professional musicians and other artists living and working in the area.
- Green nature strips and mature trees to provide shade for pedestrians.
- Vacancy rates along Sydney Road and 'greyness of the street'.
- Conflicting views on fixing Sydney Road (pedestrianise, or make arterial).







# Snapshot of feedback on the Imagine Moreland topics

## Topics



- Equity and Health
- Climate and Nature
- Neighbourhoods
- Getting Around
- Economy and the Arts
- Democracy and Governance
- Pandemic recovery



# High level overview of key insights



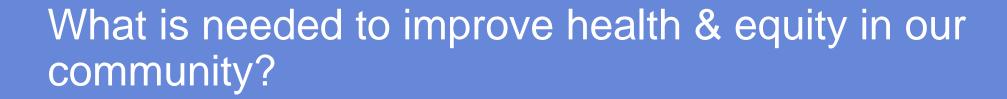
- More quality green spaces and green streets.
- 2. Improve the presentation of the city.
  - Clean places and precincts
  - Graffiti/litter removal
  - Create vibrant, connected neighbourhoods
  - Improve perceptions of public safety
- 3. Concern about quality of development.
  - Quality development connected to green space.
  - Advocate for better planning and design outcomes.
- 4. Pandemic recovery.
  - Support local businesses
  - More jobs for Moreland
  - Mental health focus in services and planning.
- 5. Community building and opportunities for social interaction.
  - Festivals events and the arts.
  - More opportunities for young people and older people to enjoy social life.



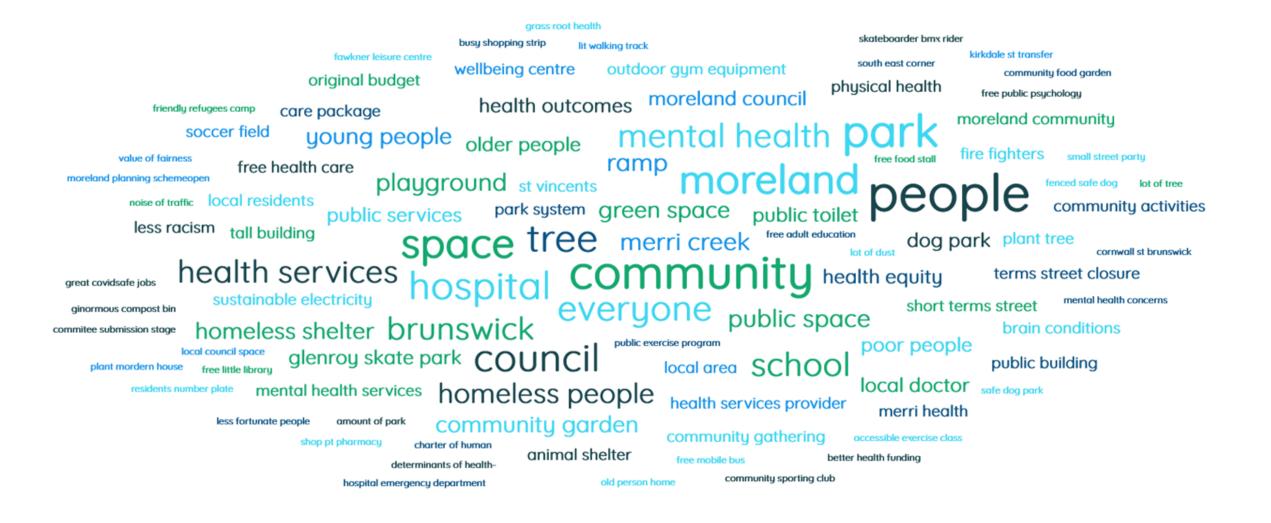




# Detailed feedback on the Imagine Moreland topics












Address racism, affordable housing, public health, places to exercise, activities for all ages, natural spaces, LGBTQIA support & affordable healthcare.

#### **Community Priorities**

- Preserve and provide green outdoor spaces for passive and active recreation (development is encroaching on green spaces).
- Accessible and locality of health services including mental health
- Coordinated emergency relief (food, services referrals)
- 123 comments about skateparks! (not just from youth engagement).

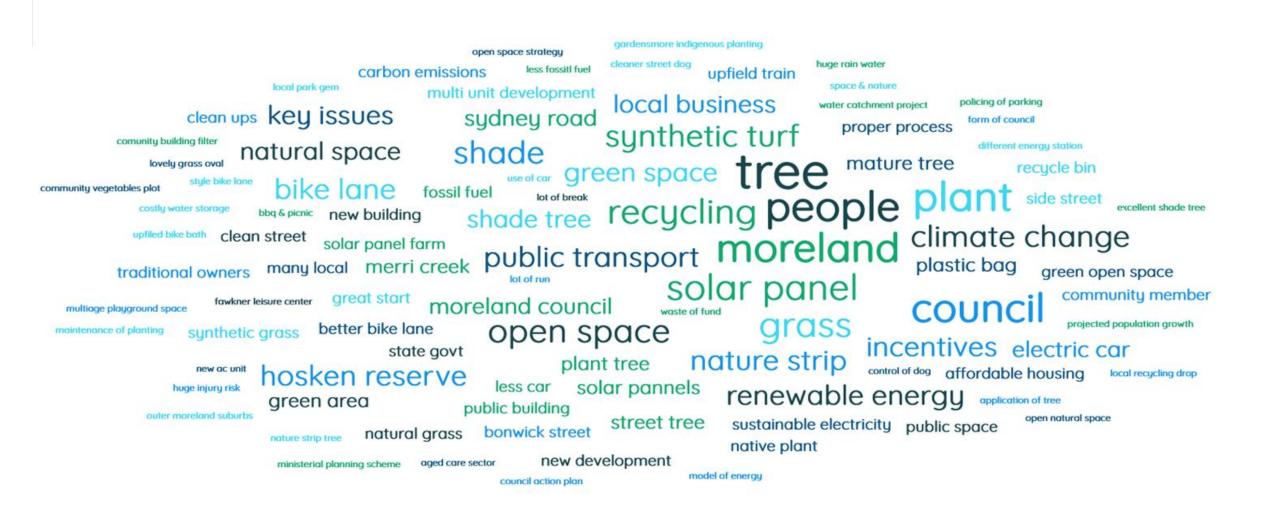
#### Gaps in community understanding

 Some participants perceived local government as playing a major role in COVID testing operations.





## How should Moreland address climate change?







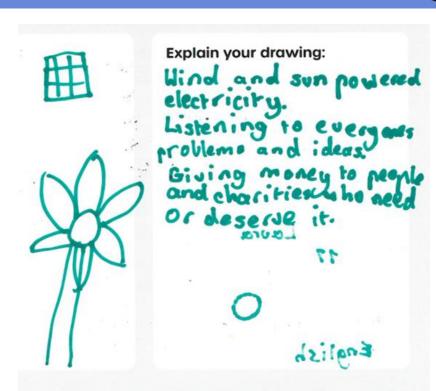
- A greener Moreland with mature tree cover to provide shade
- Clean streets, free from litter and dumped items
- Stewardship of natural spaces especially Merri Creek
- For Moreland to be a leader in sustainable neighborhoods 'climate emergency'

#### **Community Priorities**

- "Greening" Moreland and more planting
- More green and open spaces
- More sustainable practices e.g. recycling facilities
- Improving waste management e.g. addressing dumping and littering
- Cleaning/improving creeks
- Strong desire for solar and electric vehicles.

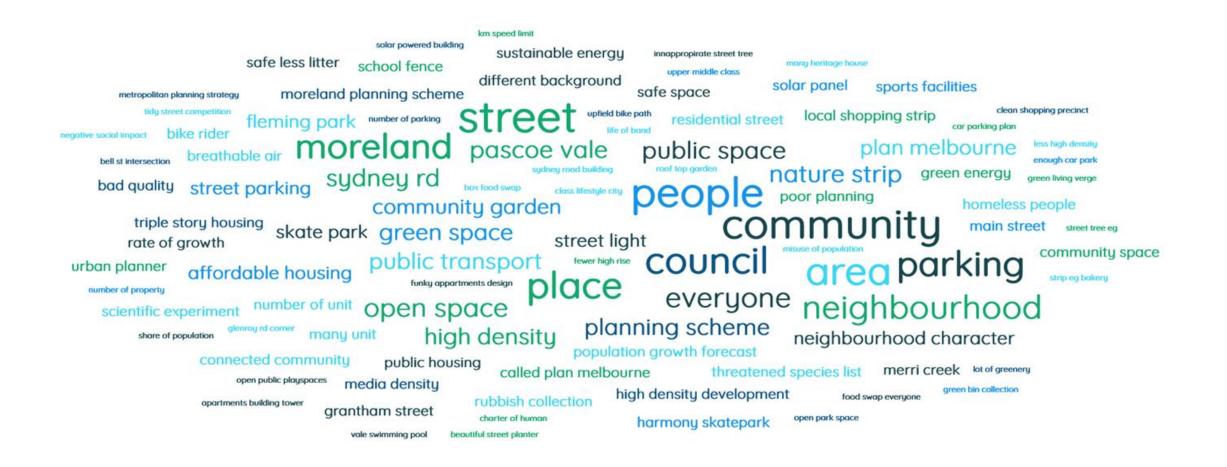
#### Gaps in community understanding

- Some participants presumed that the level of enforcement was directly correlated with the amount of litter and dumped rubbish (seen as Council's role rather than individual behaviour).





### What does your future neighbourhood look & feel like?








- Appropriate development that reflects the "feel of Moreland"
- Increased accessibility
- Well connected and safe locations
- Infrastructure available for different age groups

#### **Community Priorities**

- Facilities that are fit for purpose
- Improving planning outcomes (e.g. designs of new buildings, density)
- Managing population growth (associated concerns traffic, massing on land)
- Community art and minimising graffiti

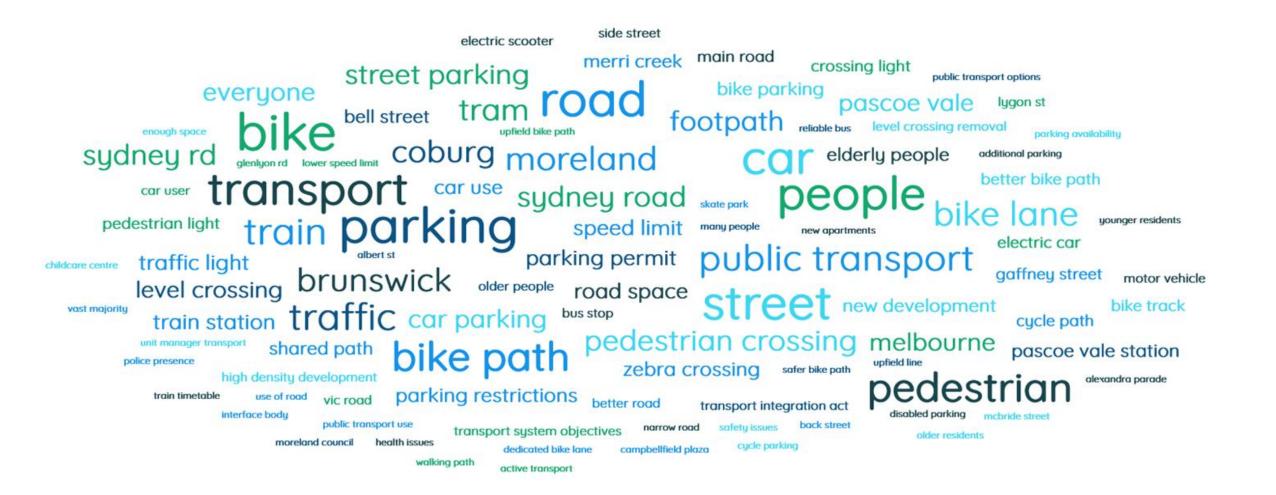
#### Gaps in community understanding

 Council's role in enforcing building codes (including design, sustainability).









## Getting around



#### **Community Aspirations**

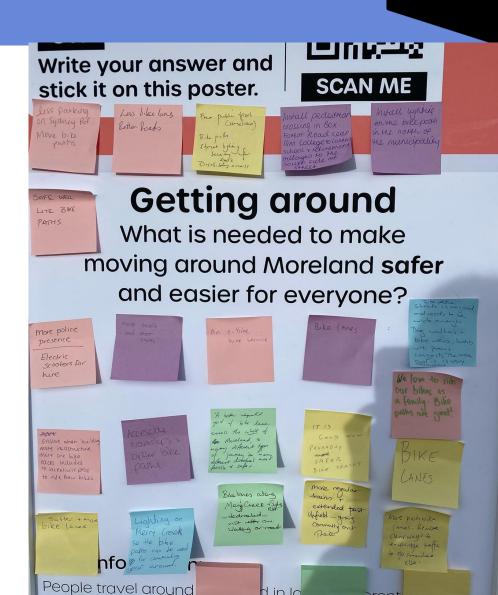
- An easy and enjoyable walk or ride to your destination
- Well connected public transport
- Respecting those that need to drive

#### **Community Priorities**

- 402 responses re: public and active transport
- Encourage active transport
- Parking around public transport
- Parking around private residence (e.g. permits, developments with parking)
- Improved bicycle and walking infrastructure (e.g. paths/lanes)
- Planting and art along paths

#### Gaps in understanding

- Council's role in road crossing removal
- Council's role in providing public transport and its associated infrastructure













- Increase local employment
- Support the arts culture of Moreland and build on its reputation

#### **Community Priorities**

- Venues for artists to work in
- Activation of public spaces with events such as festivals and live music
- Ensuring artists are paid fairly for their work
- Supporting local businesses (infrastructure, grants)
- Employment opportunities- particularly for youth

#### Gaps in community understanding

- Community needs vs grant funding available













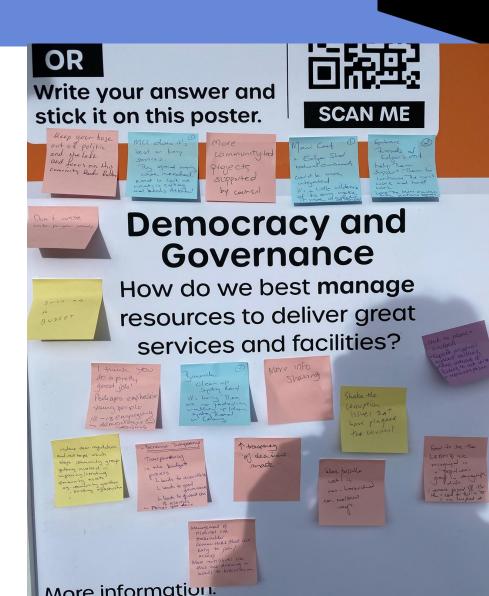
- A transparent and trusted Council
- Rapport and positive relationships with Council staff

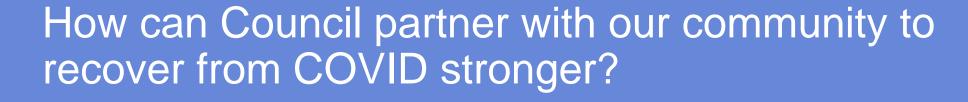
#### **Community Priorities**

- Building a trusted relationship with Council through increased communication and engagement
- Fast and helpful responses when contacting the council
- Visible improvements in neighbourhoods
- Continued support for libraries and increased support for community groups and services
- Mixed communication methods. Printed and digital.

#### Gaps in community understanding

- What to expect from Council
- What else to seek support, funding













- To reconnect with neighbours and social groups
- Prioritising support for the most vulnerable people in their communities
- Importance of working together and helping one another

#### **Community Priorities**

- Mental health support
- Community events and social groups to re-connect
- Support for businesses
- Employment & job opportunities
- Continued safe infection control practices
- Provision of free masks and PPE

#### Gaps in understanding

- A need for increased communication about COVID
- Clarity around who provides testing and vaccinations in the local community

